

UNIVERSIDAD AUTÓNOMA DEL ESTADO DE MÉXICO FACULTAD DE MEDICINA VETERINARIA Y ZOOTECNIA

"Influence of aguamiel (*Agave atrovirens*) as a natural feed additive on cecal fermentation kinetics of some browse species in horse feeding"

ARTICULO ESPECIALIZADO PARA PUBLICAR EN REVISTA INDIZADA

QUE PARA OBTENER EL TÍTULO DE MÉDICO VETERINARIO ZOOTECNISTA

PRESENTA

NÉSTOR TORRES VALDEZ

ASESORES:

DRA. MONA MOHAMED MOHAMED YASSEEN ELGHANDOUR DR. ABDELFATTAH ZEIDAN MOHAMED SALEM



TOLUCA, MÉXICO, NOVIEMBRE DE 2016.

Agradecimientos

A mis padres por haberme forjado como la persona que soy en la actualidad; muchos de los logros, metas y objetivos se los debo a ellos, por esa educación que me brindaron incondicionalmente y para realizar este proyecto con éxito.

Gracias Madre y Padre.

A mi esposa por su apoyo incondicional, en esos momentos difíciles siempre motivándome para concluir este proyecto con éxito

Gracias Esposa

A mis asesores el DR. ABDELFATTAH ZEIDAN MOHAMED SALEM y DRA. MONA MOHAMED MOHAMED YASSEEN ELGHANDOUR gracias por su apoyo en la conclusión de este proyecto.

Influence of aguamiel (*Agave atrovirens*) as a natural feed additive on cecal fermentation kinetics of some browse species in horse feeding

Abdelfattah Z.M. Salem^{a*}, Nestor Torres Valdez^a, Olurotimi A. Olafadehan^b, Mona M.Y. Elghandour^a, Alberto Barbabosa Pliego^a, Rosalía Lugo Coyote^a

^aFacultad de Medicina Veterinaria y Zootecnia, Universidad Autónoma del Estado de México, México ^bDepartment of Animal Science, University of Abuja, Abuja, Nigeria

* Corresponding author: Abdelfattah Z.M. Salem, Universidad Autónoma del Estado de México, 50000 Toluca, Mexico. E-mail address: <u>asalem70@yahoo.com</u> (A.Z.M. Salem).

Running head: Cecal fermentation of five plants species treated with aguamiel

Abstract

This study aimed to evaluate the effect of different dose levels of aguamiel (Agave atrovirens) on in vitro cecal gas, methane (CH₄) and carbon dioxide (CO₂) productions of five forage species (Avena sativa (hay)), Moringa oleifera, Caesalpinia coriacea, Salix babylonica and Eichhornia crassipes) using inocula from horse. The forage samples were incubated with three doses of aguamiel: 0, 34 and 68 µg of aguamiel/g dry matter (DM) of substrate. Cecal inocula were collected from 4 adult female Criolla horses (3 to 4 years of age and weighing 300 ± 15.0 kg) grazed on native grasses for about eight hours without supplementation. Forage type affected (P < .001) cecal asymptotic, rate and lag time of gas, CH₄ and CO₂ productions (mL/g DM) and pH and DM degradability. Aguamiel dose had linear and quadratic effects (P < .05) on the asymptotic and rate of CH₄ productions and rate and lag time of CO₂ productions (mL/g DM). Forage type x aguamiel dose interactions were significant (P < .05) for asymptotic, rate and lag time of gas, CH₄ and CO₂ productions (mL/g DM). Forage species effects were pronounced (P < .05) on CH₄ and CO₂ productions (mL/g incubated and degraded DM) and proportional CH₄ production at all hours of incubation, except for CO_2 production (mL/g incubated DM). Aguamiel dose affected (P < .05) CO₂ production (mL/g incubated DM) and proportional CO₂ production at the incubated hours. Forage type x aguamiel dose interactions were observed (P < .05) for CO₂ production (mL/g incubated DM) and proportional CO₂ production at the incubated hours but had no impact of CH₄ production. It is concluded that addition of aguamiel to five forage species affected fermentation kinetics of GP resulting in different in vitro cecal gas, methane and carbon dioxide productions from these substrates.

Keywords: aguamiel, cecal, forage, gas production, horse, methane, carbon dioxide.

1. Introduction

The ability of the horse to efficiently utilize fiber and roughages due to the presence of fermentative microorganisms in their hindgut, and the use of fibrous feeds as the main component of the mature horse diet has been documented [1,2].Forages are important primary natural component of horse diet needed for normal function of their digestive system, and to suppress certain metabolic disorders like hindgut acidosis, laminitis and colic occasioned by feeding high-starch diets [3]. There is a renewed interest in utilizing fibrous ingredients as alternatives to starch-rich grains to horses as a way of covering their energy need and mitigating various diseases due to use of less fibrous and soluble carbohydrate sources. Forages of moderate to high nutritive value may meet the nutritional requirements of horses [4]. However, fibrous feeds such as forages are lignocellulosic, and poor in palatability, crude protein (CP) and digestibility [5,6]. Therefore, effective use of fibrous feeds requires some forms of treatment with feed additives to enhance their feeding value.

Feed additives, like exogenous enzymes, have been used to improve degradation of carbohydrate and cell wall in ruminant animals [7,8] and in equines [9], but little or nothing is known about the use of aguamiel, a natural feed additive, in horse nutrition. In recent years, supplementation of horse diet with feed additives has aroused the interest of livestock researchers [1,2,9,10]. Aguamiel (honey water) is the sap obtained from one of the agave species (*Agave atrovirens*) grown in the semi-desert areas of Mexico and used by Mexicans as a natural fortifying beverage. Multiple agave species including *Agave atrovirens, Agave salmiana, Agave mapisaga* and *Agave americana* are grown in the semi-desert areas of Mexico [11]. Aguamiel is a colorless, sweet sap-like juice from the core of the agave plant containing (w/w on dry matter basis) glucose, 26.5%; sucrose, 8.8%; fructose, 32.4%; water, gum, protein, minerals, vitamins and beneficial organisms such as *Kluyveromyces marcianus var. Bulgaricus* [12,13,14]. It is a rich source of fructans, such as inulin and fructooligosaccharides which have prebiotic property. Thus aguamiel has both prebiotic and probiotic properties. Aguamiel, used for the production of pulque (a drink with cultural importance in Mexico), contains fructooligosaccharides that are susceptible to fermentation in the colon by colonic microorganisms that produce short-chain fatty acids (SCFA), which reduce lipid and glucose levels in the blood and decrease the incidence of gastric lesions [11]. Besides, the anti-oxidant capacity and prebiotic effect of aguamiel during *in vitro* fermentation has been reported [11]. According to Tovar-Robles et al [15], aguamiel has been considered as a neutraceutical product with nutritional value in animals' feeds and some other beneficial properties. In spite of these beneficial properties of aguamiel, there is a paucity of information on its nutritional roles as a natural feed additive in livestock. Romero-Lopez et al [11] observed a decreased pH and increased SCFA during the fermentation of aguamiel, with abundant acetate production indicating a good production of these compounds with possible beneficial effects of *in vivo* models.

The present experiment aimed to evaluate the cecal fermentative capacity of five plants species in presence of different levels of a natural feed additive of aguamiel in equine feeding.

2. Materials and methods

2.1. Substrate and Aguamiel

Five forage species were used as incubation substrates. The substrates, *Avena sativa* (hay), *Moringa oleifera*, *Caesalpinia coriacea*, *Salix babylonica* and *Eichhornia crassipes*, were incubated with aguamiel (*Agave atrovirens*) at 0, 34 and 68 μ g of aguamiel/g DM of substrate. The chemical composition of the substrates used is shown in Table 1.

Aguamiel extracts were obtained from *A. atrovirens* grown in Toluca, Estado de México, México by draining the wound left in the plant after removing the shoot apex. Aguamiel extracts were collected with the help of agave growers who extracted the sap over 60 days; the extracts were kept in sterilized jars maintained at 4 °C. The agave plants, which were under commercial exploitation, were selected at random by the agave growers. The macro - and micro-nutrients of the aguamiel are shown in Table 2.

2.2. In Vitro Incubations

Before starting incubation, cecal contents (the inoculum source, one kg from each horse) were collected from the local slaughterhouse of Toluca, Mexico State, Mexico from 4 adult female Criolla horses (3 to 4 years of age and weighing 300 ± 15 kg). Horses had about eight hours grazing and were given water twice a day without feed supplementation. They grazed predominantly on pasture containing two native grasses (*Festuca arundinacea* and ryegrass). Individual cecal samples were equally collected from the cecum of each animal and then mixed and homogenized to obtain a homogenized sample of fecal contents which were mixed with the Goering and Van Soest [16] buffer solution without trypticase in the ratio of 1:4 v/v. The incubation media was subsequently mixed and strained through four layers of cheesecloth into a flask with an O₂-free headspace, and used to inoculate three identical runs of incubation in 120-mL serum bottles containing 1 g DM of substrate in presence of different doses of Aguamiel (i.e., 0, 34 and 68 μ g/g DM).

Bottles with substrates plus three bottles without substrate and aguamiel as blanks were used. After filling all bottles, they were flushed with CO_2 and immediately closed with rubber stoppers, shaken and placed in an incubator set at 39 °C. Gas and CO_2 productions were recorded at 6, 24 and 48 h using the Pressure Transducer Technique (Extech instruments, Waltham, USA) of Theodorou et al [17]. The production of CO_2 was recorded using Gas-Pro detector (Gas Analyzer CROWCON Model Tetra3, Abingdon, UK).

As described in Rodriguez et al [18], at the end of incubation after 48 h, bottles were uncapped and the pH was measured using a digital pH meter (Conductronic pH15, Puebla, Mexico), and the residual of each bottle was filtered under vacuum through glass crucibles with a sintered filter, then fermentation residues dried at 65 °C for 72 h to estimate DM disappearance (DMD) [19].

2.3. Chemical Analyses and Calculations

Samples of the substrates were analyzed for DM, ash, N and EE according to AOAC [20]. The neutral detergent fiber (NDF), acid detergent fiber (ADF), and lignin analyses were carried out using an ANKOM200 Fiber Analyzer Unit (ANKOM Technology Corp., Macedon, NY, USA) according to AOAC [20]. The NDF was assayed without the use of an alpha amylase and sodium sulfite. Both NDF and ADF are expressed without residual ash. The minerals content of aguamiel was carried out using an atomic absorption spectrophotometer (Thermo Fisher Scientific Inc., Madison, WI). Mesophilic bacteria and yeast counts were enumerated by cultural methods using Heart Brain Infusion agar and Potato Dextrose Agar, respectively, and standard plate count agar for total counts.

Extracts of plant species leaves were prepared according to Salem et al [21]. Briefly, leaves were collected randomly from several young and mature trees during summer, chopped into 1 to 2 cm lengths and immediately extracted at 1 g leaf/8 mL of solvent mixture. The mixture of solvents contained 10 mL methanol, 10 mL ethanol and 80 mL distilled water. Plant materials were individually soaked and incubated in solvent in the laboratory at 25 to 30°C for 48 h in closed jars of 20 L. After incubation, jars were heated at 39 °C for 1 h and then immediately filtered. Filtrates were collected and stored at 4°C for analysis of secondary metabolites.

As described in Salem et al [21], secondary metabolites were determined in each plant extract. Extracts, 10 mL, were fractionated by funnel separation with a double volume of ethyl acetate to determine total phenolics by drying and quantifying total phenolics layer in the funnel. After total phenolics separation, a double volume of n-butanol, was added to fractionate saponins.

To estimate the kinetic parameters of GP, results of GP (mL/g DM) were fitted using the NLIN option of SAS [22] according to the equation of France et al [23] as:

 $\mathbf{A} = b \times (1 - e^{-c(\mathbf{t} - Lag)})$

where: A is the volume of GP at time t; *b* is the asymptotic GP (mL/g DM); *c* is the rate of GP (/h), and lag (h) is the discrete lag time prior to GP.

2.4. Statistical Analyses

Data of each of the three runs within the same sample of each of the three individual samples of substrates were averaged before statistical analysis. Mean values of each individual sample were used as the experimental unit. Results of *in vitro* GP and rumen fermentation parameters were analyzed as a factorial experiment using the PROC GLM option of SAS [22] as:

$$\mathbf{Y}_{ijk} = \boldsymbol{\mu} + \mathbf{R}_i + \mathbf{A}_j + (\mathbf{R} \times \mathbf{A})_{ij} + \mathbf{E}_{ijk}$$

Where: Y_{ijk} is every observation of the *i*th substrate (R_i) with *j*th aguamiel dose (A_j); μ is the general mean; (R × A)_{ij} is the interaction between substrate type and Aguamiel dose; E_{ijk} is the experimental error. Linear and quadratic polynomial contrasts were used to examine responses to increasing addition levels of Aguamiel. Statistical significance was declared at *P* < 0.05.

3. Results

3.1. Chemical Composition and Secondary Metabolites

The CP content of Moringa forage was higher than that of the other forage species while Avena had the lowest CP content. Whereas NDF and ADF were lowest in Moringa, both NDF and ADL, and ADF were highest in Avena and Eichornia respectively. Concentrations of total phenolics and saponins were lowest in Salix and highest in Caesalpinia.

3.2. In vitro cecal gas, methane and carbon dioxide productions and fermentation kinetics

Forage type linearly affected asymptotic GP (P < .05), fractional rate of GP and lag time (Table 3 and Figure 1). Moringa had the highest and lowest values for asymptotic GP and rate of GP respectively,

while lag time was highest for Avena. Except for lag time which showed a linear trend (P = .005), asymptotic GP and fractional rate of GP were not (P > .05) affected by aguamiel dose. Lag time was, however, highest for 34 µg/g DM aguamiel dose rate. Forage type x aguamiel dose interactions had no effect (P > .05) on the asymptotic GP, fractional rate of GP and lag time. Asymptotic CH₄ and CO₂, fractional rate of CH₄ and CO₂, and lag time of CH₄ and CO₂ productions were linearly affected (P <.001) by forage type, with asymptotic CH₄ and lag time of CH₄ productions being highest and rate of CH₄ production lowest in Moringa forage. Salix reduced both the asymptotic and rate of CO_2 productions while Moringa increased the lag time of CO_2 production. Whereas aguamiel dose had no effect (P > .05) on asymptotic CO₂ production, it linearly (P = .039) and quadratically (P = .006) affected the rate of CO₂ production, with production being higher for the control dose relative to 34 and 68 μ g/g DM aguamiel dose levels. Lag time of CO₂ production showed linear (P = .003) and quadratic (P < .001) trends, with the control dose having a greater value than the 34 and 68 μ g/g DM aguamiel doses. Effects of forage type x aguamiel dose interactions were pronounced (P < .05) for asymptotic CO₂, rate of CO₂ and lag time of CO₂ productions. Moringa increased (linear effect, P < 0.001) both the pH and DMD. Effects of aguamiel dose, and forage species x aguamiel dose interactions were marginal (P > .05) for pH and DMD.

3.3. Proportional in vitro methane and carbon dioxide productions

Methane production (mL/g incubated DM) was linearly increased (P = .05) at 6, 24 and 48 h incubations by Avena (Figure 2). Aguamiel dose, and forage type x aguamiel dose interaction did not (P > .05) affect CH₄ production (mL/g incubated DM and mL/g degraded DM) at all hours of incubation. Proportional CH₄ production was not (P > .05) affected by the treatments and their interaction at all hours. Effect of forage type on CO₂ production (mL/g incubated DM) was not (P > .05) significant at incubation hours. Aguamiel dose quadratically affected (P < .05) CO₂ production (mL/g incubated DM) at all hours, with 34 µ/g DM having the lowest values at all hours. Avena forage increased (linear effect, P < .05) CO₂ production (mL/g degraded DM) at all hours. Forage type x aguamiel dose interaction effects were not (P > .05) significant for CO₂ production (mL/g degraded DM) at all hours. Eichhornia forage increased (linear, effect P < .05) proportional CO₂ production at all hours. Proportional CO₂ production at all hours were linearly and quadratically affected (P < .05) by aguamiel dose, with 34 µ/g DM dose having the lowest production at all hours (Figure 3). Forage type x aguamiel dose interaction affected (P < .05) proportional CO₂ production.

4. Discussion

Except for Avena which is a grass fodder, the other forage species are non-grass fodders. The studied forage species had a good nutrient profile except for Avena, which had the lowest CP content of < 90 g/kg DM and the highest NDF and ADL contents. With the exception of Avena, the high CP content of the other forage species shows their potential to provide degradable N when used as supplements to a low quality roughage or grass such as Avena [24,25]. Low CP and high fiber contents generally have some implications on the nutritive value of a diet. All the non-grass fodders, especially Caesalpinia with highest levels of total phenolics and saponins, contained secondary metabolites which are known to affect feed utilization in livestock. The high content of total phenolics and saponins in Caesalpinia may have some negative impacts like depression of feed intake and digestibility and /or toxic effect on hindgut microorganisms in the horse.

The *in vitro* fermentation technique has been widely used to evaluate fermentation of feed as well as test the efficacy of feed additives in livestock due to its simplicity, sensitivity and efficiency. It has been used in ruminants and horses to evaluate nutritive value and utilization of feeds. The technique has proved a reliable and successful tool to evaluate the nutritive value of diets of equine using inoculum either from feces or cecal contents [10,26]. In the present study, the *in vitro* incubation period was

extended to 48 h to ensure complete fermentation of the substrates, though the average transit time for ingesta passing through the gastrointestinal tract of the horse ranges between 36 and 38 h [27]. Based on the available information at our disposal, there are no studies on *in vitro* fermentation in horses using aguamiel-treated forage species incubated with cecal contents. Therefore, our explanations will borrow from studies with horses using fecal inocula and other additives like exogenous fibrolytic enzymes, commercial *Saccharomyces cerevisiae* and live yeast additive. Also, because the fermentation in cecum of the horse is similar to the rumen [26], our discussion would be based on studies with ruminant animals.

Lower asymptotic GP and higher rate of GP of Caesalpinia versus other forage species may be related to its relatively high contents of total phenolics and saponins which are secondary metabolites capable of inhibiting fermentation. The increased rate of GP of the forage is indicative of an enhanced cecal fermentation. Ahmed et al [1] attributed increased rate of GP due to addition of 3 µl/g DM of exogenous enzymes to fibrous feeds incubated with fecal inocula of horse to stimulated fecal fermentation. However, the higher rate of GP of Caesalpinia was unexpected because secondary metabolites have been reported to depress degradability and hence GP [24, 28]. Moringa forage had the highest asymptotic GP which suggests that the forage promoted an increasing availability of carbohydrate fractions to the microbial population, in consonance with previous studies in ruminants [19,29,30]. Nutrients availability from the inocula for microbes' activity and growth has been reported to promote degradability of different nutrients [10]. The pronounced effect of forage type x aguamiel dose interaction on rate of GP suggests that rate of GP depends on forage type and aguamiel dose. Based on this, treatment of Caesalpinia forage with 34 µg/g aguamiel dose improved the fermentability of the forage, and may likely enhance feed intake, since intake has been said to be mostly explained by rate of GP [31]. Higher lag time or delay in the onset of GP of Avena relative to other forage species can be explained by its low CP and high NDF and ADL contents Generally, fiber, especially lignin, is resistant to microbial degradation, and this coupled with low CP content could have delayed microbial adaptation

and activities. Diets with low CP are usually less palatable, consumed and digestible, though CP content per se should not be the sole criteria for evaluating the relative importance and nutritive value of a particular diet [28]. Lower lag time of Salix indicates that the forage facilitates the access of microorganisms and promotes faster microbial adaptation, in consonance with previous reports [29,32]. Whereas the low dose of aguamiel (34 μ g/g DM) increased the lag time relative to the control dose, the high dose (68 μ g/g DM) reduced it implying that higher dose of aguamiel induced microbial adaptation [32], and has the tendency to make a greater proportion of nutrients available [33]. Caesalpinia forage decreased the asymptotic CH₄ and lag time of CH₄ productions but increased the rate of CH₄ production, but the reverse was the case for Moringa forage. Production of methane is affected by the diet's quality. Feeding fiber-rich diets has been reported to increase CH₄ production relative to better quality diets [34]. However, contrary to this expectation, Avena with high fiber content did not increase rate of CH₄ production. In the current study, it appears that secondary metabolites have a more pronounced effect on rate of CH₄ production than fiber. This is obviously due to the fact that Caesalpinia with highest concentrations of total phenolics and saponins produced the least CH₄. These two secondary metabolites are anti-methogens and have been used to suppress methanogenesis in ruminants [25,28] However, Avena increased CH₄ production (mL/g incubated DM) and mL/g degraded DM) at all hours of incubation while Caesalpinia decreased the proportional CH₄ production at all hours. The high fiber of Avena and high secondary metabolite concentrations of Caesalpinia are likely responsible for the results, in agreement with earlier reports [1,28]. The reduced CH₄ production by Caesalpinia has some implications on the availability of dietary energy to the horse. Methane production in horses is between that of swine and ruminant animals, and accounts for 3-4% and 2-3% of the digestible energy and the gross energy intake respectively [35]. Methane production in ruminants and equine is predominantly by methanogenic archaea, which represents the main hydrogenotrophic community [36]. Lack of aguamiel dose effect on CH₄ production (mL/g incubated DM and mL/g degraded DM) and proportional CH₄ production at all hours shows the inefficacy or impotency of the natural additive in reducing CH₄ production. Similarly, the insignificant forage species x aguamiel dose interaction on CH₄ production at all hours indicates the independency of the two factors. The decreased lag of time of CH₄ production by Caesalpinia forage suggests faster adaptation of methanogenic archaea and bacteria to the forage. Aguamiel sap, being a secondary-metabolite containing substance was expected to reduce asymptotic CH₄ production contrary to the obtained result. The reason for this is unknown and may require further investigations. However, the lower rate of CH₄ production by 34 μ l/g DM aguamiel dose could be related to the activities of the secondary metabolites of the substance on methanogenic organisms.

As earlier opined, higher asymptotic CO₂ production of Avena could due to its relatively fibrous nature while lower rate and lag time of CO₂ productions of Caesalpinia may be attributed to its high secondary metabolite contents relative to other forage species. The pronounced effects of forage type and aguamiel dose interactions on asymptotic CH₄ and CO₂, rate of CH₄ and CO₂ and lag time of CH₄ and CO₂ productions suggest that responses were affected by both sources of variation. The results indicate that treatment of the forage species with aguamiel dose at 34 μ L/g DM reduced CO₂ production (mL/g incubated DM) and proportional CO₂ production at all hours, unlike CH₄ production (mL/g incubated DM) and proportion at all hours.

The high pH of the cecal inocula is due to the nature of the substrates. pH is generally high in forage-fed animals, since they are fibrous feeds. Highest pH level of inocula incubated with Eichhornia suggests low level of non-fibrous carbohydrate in this forage. Increased DMD of Moringa demonstrates its superior nutritive value which can be attributed to its relatively high CP, low NDF and ADF contents [37, 38]. Okunade et al [24] previously attributed higher *in vitro* DMD of *Afzelia africana* fodder relative to other browse fodders to its lower NDF and ADF contents.

5. Conclusions

Forage type affected cecal gas, methane and carbon dioxide productions, pH and dry matter degradability with the results not following a particular trend. *Avena sativa* had lowest CP and highest fiber levels resulting in the highest methane production (mL/g incubated and degraded DM) at all hours of incubation. *Caesalpinia coriacea* had highest concentrations of secondary metabolites and reduced the asymptotic and lag time of CH₄ productions, lag time of CO₂ production and proportional CO₂ production. The effects of forage species on these parameters were more pronounced than that of aguamiel dose. Addition of aguamiel to five forage species affected fermentation kinetics of GP resulting in different *in vitro* gas, methane and carbon dioxide productions from these substrates. Aguamiel at 32 μ g/g DM reduced CO₂ production. These results have important implications on plane of nutrition and energy availability assuming the same situation occurs *in vivo* trials with equines. Additional studies, involving *in vitro* and *in vivo* experiments, are recommended to investigate the inclusion of the studied forages and aguamiel at varying concentrations on horses' performance.

References

[1] Kholif AE, Baza-García LA, Elghandour MM, Salem AZM, Barbabosa A, Dominguez-Vara IA, Sanchez-Torres JE. *In vitro* assessment of fecal inocula from horses fed on high-fiber diets with fibrolytic enzymes addition on gas, methane and carbon dioxide productions as indicators of hindgut activity. J Equine Vet Sci. 2016; 39: 44–50.

[2] Elghandour MM, Kholif AE, Lopez S, Mendoza GD, Odongo NE, Salem AZM. *In vitro* gas, methane and carbon dioxide productions of high fibrous diet incubated with fecal inocula from horses fed live

yeasts in response to the supplementation with different yeast additives. J Equine Vet Sci 2016; 38: 64–71.

[3] Rowe JB, Lees MJ, Pethick DW. Prevention of acidosis and laminitis associated with grain feeding in horses. J Nutr 1994; 124: 2742S–4S.

[4] Longman AC. Nutritional assessment of forage quality. In: Saastamoinen M, Fradinho MJ. Santos S, Miraglia N, editors. Forages and grazing in horse nutrition. EAAP publication no. 132. Wageningen, The Netherlands: Wageningen Academic Publishers; 2012. p. 101-5.

[5] Khattab HM, Gado HM, Salem AZM, Camacho LM, El-Sayed MM, Kholif AM, El-Shewy AA, Kholif AE. Chemical composition and *in vitro* digestibility of *Pleurotus ostreatus* spent rice straw. Anim Nutr Feed Technol 2013; 507-16.

[6] Kholif AE, Khattab HM, El-Shewy AA, Salem AZM, Kholif AM, El-Sayed MM, Gado HM, Mariezcurrena MD. Nutrient digestibility, ruminal fermentation activities, serum parameters and milk production and composition of lactating goats fed diets containing rice straw treated with *Pleurotus ostreatus*. Asian Australas J Anim Sci 2014; 27(3): 357-364.

[7] Salem AZM, Alsersy H, Camacho LM, El-Adawy MM, Elghandour MMY, Kholif AE, Rivero N, Alonso MU, Zaragoza A. Feed intake, nutrient digestibility, nitrogen utilization, and ruminal fermentation activities in sheep fed *Atriplex halimus* ensiled with three developed enzyme cocktails. Czech J Anim Sci 2015; 60: 185-94.

[8] Togtokhbayar N, Cerrillo MA, Rodríguez GB, Elghandour MMY, Salem AZM, Urankhaich C, Jigjidpurev S, Odongo NE, Kholif AE. Effect of exogenous xylanase on rumen in vitro gas production and degradability of wheat straw. Anim Sci J 2015; 86: 765–71.

[9] Salem AZM, Elghandour MMY, Kholif AE, Odongo NE, Jiménez FJ, Montes-de-Oca R, Domínguez IA, Dibarrat JA. The effect of feeding horses a high fiber diet with or without exogenous fibrolytic

enzymes supplementation on nutrient digestion, blood chemistry, fecal coliform count, and in vitro fecal fermentation. J Equine Vet Sci 2015; 35: 735–43.

[10] Elghandour MMY, Chagoyán JCV, Salem AZM, Kholif AE, Castañeda JSM, Camacho LM, Buendía G. In vitro fermentative capacity of equine fecal inocula of 9 fibrous forages in the presence of different doses of Saccharomyces cerevisiae. J Equine Vet 2014; 34: 619–25.

[11] Romero-Lopez MR, Osorio-D'ıaz P, Flores-Morales A, Robledo N, Mora-Escobedo, R. Chemical composition, antioxidant capacity and prebiotic effect of *aguamiel (Agave atrovirens)* during *in vitro* fermentation. Revista Mexicana de Ingeniería Química 2015; 14(2): 281-92.

[12] Estrada GAR, Cruz GAE, Lappe P, Ulloa M, García GM, Gómez RL. Isolation and identification of killer yeast from Agave sap (aguamiel) and pulque. World J Microb Biot 2001; 17: 557-60.

[13] Cruz GAE, Olvera JL, García GM, Gómez RL. 2006. Inulinase-hyperproducing strains of Kluyveromyces sp. isolated from aguamiel (Agave sap) and pulque. World J. Microb Biot 2006; 22: 115-7.

[14] Ortiz BR, Pourcelly G, Doco T, Williams P, Dornier M., Belleville M, 2008. Analysis of the main components of the aguamiel produced by the maguey-pulquero (*Agave mapisaga*) throughout the harvest period. J Agr Food Chem 2008; 56: 3682-87.

[15] Tovar-Robles CL, Perales-Segovia C, Cedillo AV, Valera-Montero LL, Gómez-Leyva JF, Guevara-Lara F, Hernández-Duque JLM, Silos-Espino H. Effect of aguamiel (agave sap) on hematic biometry in rabbits and its antioxidant activity determination. Ital J Anim Sci 2011; 10(21): 106-10.

[16] Goering MK, Van Soest PJ. Forage fibre analysis (apparatus, reagents, procedures and some applications). Agricultural Research Service, USDA, Washington, DC, USA; 1970.

[17] Theodorou MK, Williams BA, Dhanoa MS, McAllan AB, France J. A simple gas production method using a pressure transducer to determine the fermentation kinetics of ruminant feeds. Anim Feed Sci Technol 1994; 48: 185–97.

[18] Rodriguez MP, Mariezcurrena MD, Mariezcurrena MA, Lagunas BC, Elghandour MMY, Kholif AM, Kholif AE, Almaráz EM, Salem AZM. Influence of live cells or cells extract of *Saccharomyces cerevisiae* on *in vitro* gas production of a total mixed ration. Ital J Anim Sci 2015; 14(4): 590- 5.

[19] Ørskov ER, McDonald L. The estimation of protein degradability in the rumen from incubation measurements weighted according to the rate of passage. J Agr Sci Camb, 1979; 92: 499–503.

[20] Association of Official Analytical Chemists (AOAC). Official methods of analysis. 16th ed. Arlington, VA, USA: AOAC; 1997.

[21] Salem AZM, Olivares M, López S, González-Ronquillo M, Rojo R, Camacho LM, Cerrillo SMA, Mejia HP. Effect of natural extracts of *Salix babylonica* and *Leucaena leucocephala* on nutrient digestibility and growth performance of lambs. Anim Feed Sci Technol 2011; 170: 27-34.

[22] SAS. User's guide: statistics, version 9.0. Cary, NC: SAS Institute; 2002.

[23] France J, Dijkstra J, Dhanoa MS, López S, Bannink A. Estimating the extent of degradation of ruminant feeds from a description of their gas production profiles observed *in vitro*: derivation of models and other mathematical considerations. Br J Nutr 2000; 83: 143–50.

[24] Okunade SA, Olafadehan OA, Isah OA. Fodder potential and acceptability of selected tree leaves by goats. Anim Nutr Feed Technol 2014; 14: 489-98.

[25] Olafadehan OA, Okunade SA. Fodder value of three browse forages for growing goats. J Saudi Soc Agr Sci 2016; http://dx.doi.org/10.1016/j.jssas.2016.01.001 (In press).

[26] Tisserand JL. Microbial digestion in the large intestine in relation to monogastric and polygastric herbivores. Acta Vet Scand Suppl 1989; 86: 83–92.

[27] Agazzi A, Ferroni M, Fanelli A, Maroccolo A, Invernizzi G, Dell'Orto V, Savoini G. Evaluation of the effects of live yeast supplementation on apparent digestibility of high fiber diet in maturehorses using the acid insoluble ash marker modified method. J Equine Vet Sci 2011; 31: 13–8.

[28] Salem AZM. Oral administration of leaf extracts to rumen liquid donor lambs modifies *in vitro* gas production of other tree leaves. Anim Feed Sci Technol 2012; 176: 94-101.

[29] Elghandour MMY, Kholif AE, Bastida AZ, Martínez DLP, Salem AZM. 2015. *In vitro* gas production of five rations of different maize silage and concentrate ratios influenced by increasing levels of chemically characterized extract of *Salix babylonica*. Turk J Vet Anim Sci 2015; 39(2): 186-94.

[30] Vallejo LH, Salem AZM, Kholif AE, Elghangour MMM, Fajardo RC, Rivero N, Bastida AZ, Mariezcurrena MD. Influence of cellulase or xylanase on the in vitro rumen gas production and fermentation of corn stover. Indian J Anim Sci 2016; 86(1): 70-4.

[31] Khazaal KA, Parissi Z, Tsiouvaras C, Nastis A, Ørskov ER. Assessment of phenolics-related antinutritive levels using the in vitro gas production technique: a comparison between different types of polyvinylpyrrolidone or polyethylene glycol. J Sci Food Agric 1996; 71: 405-14.

[32] Ferraro SM, Mendoza GD, Miranda LA, Gutierrez CG. *In vitro* ruminal fermentation of glycerol, propylene glycol and molasses combined with forages and their effect on glucose and insulin blood plasma concentrations after an oral drench in sheep. Anim. Feed Sci. Technol. 2016; 213: 74-80.

[33] Elghandour MMY, Kholif AE, Salem AZM, Montes de Oca R, Barbabosa A, Mariezcurrena M, Olafadehan OA. Addressing sustainable ruminal methane and carbon dioxide emissions of soybean hulls by organic acid salts. J Clean Prod 2016; 135: 194-200.

[34] Tang SX, Zou Y, Wang M, Salem AZM, Odongo NE, Zhou CS, Han XF, Tan ZL, Zhang M, Fu YF, Huang SQ, He ZX, Kang JH. Effects of exogenous cellulase source on in vitro fermentation characteristics and methane production of crop straws and grasses. Anim Nutr Feed Technol 2013; 13: 489–505.

[35] Kirchgessner M. Animal nutrition. 6th ed. Frankfurt: DLG publisher; 1985. p. 488.

[36] Wolin MJ, Miller TL, Stewart CS. Microbe–microbe interactions. In: Hobson PN, Stewart CS, editors. The rumen microbial ecosystem. 2nd ed. London, UK: Chapman & Hall; 1997. p. 467–91.

[37] Kholif AE, Gouda GA, Morsy TA, Salem AZM, Lopez S, Kholif AM. *Moringa oleifera* leaf meal as a protein source in lactating goat's diets: feed intake, digestibility, ruminal fermentation, milk yield and composition, and its fatty acids profile. Small Rumin Res 2015; 129:129-137.

[38] Kholif AE, Morsy TA, Gouda GA, Anele UY, Galyean ML. Effect of feeding diets with processed Moringa oleifera meal as protein source in lactating Anglo-Nubian goats. Anim Feed Sci Technol 2016; 217:45-55.

	Avena sativa (Oat hay)	Moringa oleifera	Salix babylonica	Eichhornia crassipes	Caesalpinia coriacea
Chemical composi	tion				
Organic matter	940	866.1	945.1	850.7	933.1
Crude protein	83	276.3	166.7	195.1	136.3
Ether extract	18.3	42.2	11.7	21.6	52.5
Neutral detergent fiber	530	223.0	364.1	507.7	247.7
Acid detergent fiber	361	194.6	205.9	481.2	201.2
Acid detergent lignin	309	78.6	148.5	75.7	101.2
Cellulose	52.0	116.0	57.4	405.5	100.0
Hemicellulose	169.0	28.4	158.2	26.5	46.5
Secondary metabol	lites				
Total phenolics	Not determined	22.3	12.8	16.4	73.36
Total saponins	Not determined	43.4	4.8	24.8	55.2

Chemical composition (g/kg DM) of plant leaves species as the substrates used.

Composition of the aguamiel (Agave atrovirens) used as a natural feed additive.

	g/kg DM
Crude protein	6.5
Ether extract	7.1
Ash	40
Mineral composition	mg/L
Mg	385
Ca	6274
Na	66
Ρ	4329
К	1867
Fe	1314
Mesophilic bacterial count	$8 imes 10^6$
Yeast count	$4 imes 10^6$
Secondary metabolites	g/kg
Total phenolics	178.0
Total saponins	314.4

In vitro cecal gas, methane (CH₄) and carbon dioxide (CO₂) productions and fermentation kinetics of different plant leaves species as affected by different levels of aguamiel.

	Dose (µg/g DM)	Gas pr	roduction (DM) ²	mL/g	CH ₄ p	roduction DM) ³	(mL/g	CO ₂ p	roduction DM) ⁴		Fermentation kinetics		
Substrate		b	С	Lag	b	С	Lag	b	С	Lag	pH	DMD^4	
Avena sativa	0	179.6	0.079	1.92	22.51	0.005	5.53	111.0	0.004	1.75	6.60	609.7	
	34	230.3	0.075	1.93	20.91	0.006	3.50	130.3	0.001	2.42	6.44	623.3	
	68	200.7	0.109	3.08	11.48	0.014	4.53	162.8	0.015	6.05	6.56	546.3	
Moringa oleifera	0	249.1	0.038	0.85	16.04	0.008	6.43	131.3	0.007	4.05	6.58	850.3	
	34	245.3	0.034	1.33	116.05	0.001	5.05	144.4	0.013	7.39	6.72	835.7	
	68	269.8	0.033	1.62	188.7	0.000	5.32	116.5	0.006	8.42	6.63	875.0	
Caesalpinia coriacea	0	104.9	0.105	1.72	3.32	0.014	1.68	79.3	0.006	1.82	6.63	450.0	
	34	127.9	0.113	1.87	4.12	0.013	0.71	96.1	0.008	1.54	6.64	454.0	
	68	106.4	0.061	1.97	4.24	0.009	1.79	87.0	0.003	1.73	6.62	474.7	
Salix babylonica	0	189.5	0.061	0.40	19.40	0.006	1.99	127.0	0.013	8.52	6.54	548.0	
	34	168.2	0.050	1.57	126.50	0.000	3.60	115.4	0.003	7.05	6.50	531.7	

	68	269.8	0.044	1.12	8.37	0.019	7.77	108.1	0.006	8.56	6.56	541.7
Eichhornia crassipes	0	101.6	0.049	1.30	13.32	0.002	2.62	85.5	0.037	9.24	6.87	482.0
	34	97.9	0.085	1.21	3.11	0.012	1.44	92.5	0.003	1.77	6.86	500.3
	68	91.5	0.119	1.69	3.91	0.012	0.62	52.3	0.013	6.95	6.89	446.7
Pooled SEM ⁵		28.80	0.0125	0.344	6.940	0.0020	0.978	9.50	0.0035	0.492	0.040	23.59
Substrate effect		< 0.001	< 0.001	0.006	< 0.001	< 0.001	< 0.001	< 0.001	0.001	< 0.001	< 0.001	< 0.001
Dose effect												
Linear		0.222	0.410	0.005	< 0.001	< 0.001	0.572	0.808	0.039	0.003	0.853	0.461
Quadratic		0.881	0.798	0.939	< 0.001	0.005	0.081	0.073	0.006	< 0.001	0.475	0.615
Substrate \times Dose		0.476	0.003	0.441	< 0.001	0.028	0.026	0.004	< 0.001	<0.001	0.089	0.292

Abbreviation: ¹b, asymptotic gas production (mL/g DM); c, rate of gas production (/h); Lag, initial delay before gas production begins (h).

 $^{2}b_{,}$ asymptotic methane production (mL/g DM); $c_{,}$ rate of methane production (/h); $Lag_{,}$ initial delay before methane production begins (h).

 ^{3}b , asymptotic carbon dioxide production (mL/g DM); c, rate of carbon dioxide production (/h); Lag, initial delay before carbon dioxide production begins (h).

⁴DMD, the DM degradability.

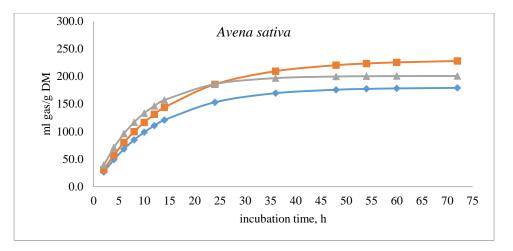
⁵SEM, the standard error of the mean.

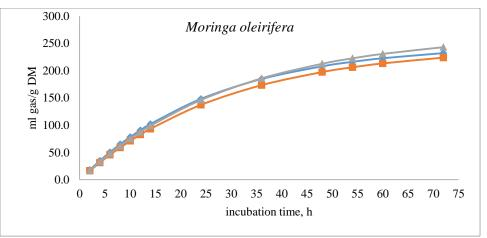
2	Proportional <i>in vitro</i> methane (CH ₄) and carbon dioxide (CO ₂) productions as a percent of total gas production of different plant leaves species as
3	affected by different levels of aguamiel.

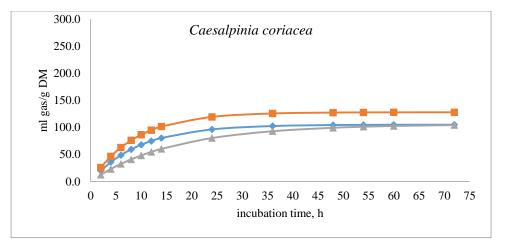
					CI	H ₄ producti	ion						C	O2 producti	on				
		mL/;	g incubate	ed DM	mL/g degraded DM			Р	Proportional CH ₄ production			_/g incubate	d DM	mL/g degraded DM			Proportional CO ₂ production		
Substrate	Dose (µg/g DM)	6 h	24 h	48 h	6 h	24 h	48 h	6 h	24 h	48 h	6 h	24 h	48 h	6 h	24 h	48 h	6 h	24 h	48 h
Avena sativa	0	0.65	2.46	4.55	0.46	2.79	7.41	0.90	1.52	2.46	2.90	11.15	21.16	19.07	105.44	179.10	4.61	7.82	12.86
	34	0.65	2.48	4.62	0.52	3.63	6.34	0.81	1.35	2.16	0.59	2.32	4.56	13.09	90.81	144.90	3.71	5.32	7.31
	68	0.93	3.26	5.57	0.70	4.99	9.06	0.96	1.74	2.76	14.54	49.97	82.98	18.36	112.36	194.42	15.24	27.00	41.77
Moringa oleifera	0	0.67	2.49	4.57	0.24	1.98	4.09	1.33	1.69	2.21	5.36	19.68	35.36	1.49	41.24	112.80	10.13	12.81	16.57
	34	0.43	1.69	3.35	0.22	1.66	3.61	0.95	1.25	1.71	10.35	37.12	64.62	3.33	36.40	120.44	23.32	27.67	33.41
	68	0.29	1.17	2.32	0.22	1.67	4.86	0.61	0.79	1.07	4.23	15.74	28.67	1.96	23.35	104.41	8.71	10.71	13.52
Caesalpinia coriacea	0	0.26	0.93	1.58	0.43	2.13	3.24	0.54	0.96	1.52	2.57	8.94	15.03	6.53	22.95	50.21	5.35	9.74	15.30
	34	0.31	1.10	1.90	0.55	2.62	3.92	0.49	0.93	1.50	3.93	13.19	21.35	10.58	40.57	72.82	6.71	12.01	18.25
	68	0.22	0.83	1.50	0.27	1.68	2.91	0.72	1.04	1.51	1.67	6.29	11.63	5.50	20.92	38.35	6.05	8.22	11.42
Salix babylonica	0	0.47	1.79	3.36	0.40	2.45	4.83	1.10	1.49	2.07	10.02	35.48	60.79	3.65	26.17	96.90	20.24	27.08	36.20
	34	0.24	0.97	1.92	0.33	2.16	4.16	0.78	1.04	1.46	1.82	6.95	13.03	4.54	37.03	101.46	4.22	6.06	8.87
	68	0.93	3.14	5.06	0.30	2.12	6.25	2.44	2.61	2.84	3.79	13.94	25.04	7.77	56.99	173.72	8.89	12.86	18.32
Eichhornia crassipes	0	0.19	0.74	1.43	0.21	1.44	2.64	0.75	1.07	1.58	16.99	49.99	70.48	1.78	8.36	24.93	28.28	42.83	47.74
	34	0.22	0.79	1.37	0.32	1.72	2.72	0.57	0.93	1.44	1.74	6.75	12.99	3.97	24.50	50.20	4.64	8.30	14.15
	68	0.22	0.78	1.37	0.40	1.88	2.85	0.50	0.94	1.52	4.11	14.33	24.21	2.43	21.15	61.57	9.05	17.16	26.97
Pooled SEM ²		0.140	0.481	0.802	0.055	0.429	1.078	0.107	0.109	0.356	2.062	6.772	10.792	1.519	21.512	18.838	4.814	5.948	8.235

Substrate effect		0.004	0.001	< 0.001		< 0.001	< 0.001	< 0.001		0.012	0.020	0.008		0.070	0.078	0.055	< 0.001	0.003	0.002	< 0.001	0.005	0.010
Dose effect	Dose effect																					
Linear		0.441	0.618	0.897		0.403	0.261	0.283		0.530	0.697	0.897		0.156	0.253	0.382	0.824	0.625	0.342	0.004	0.007	0.083
Quadratic		0.147	0.190	0.268		0.417	0.850	0.270		0.127	0.103	0.136		0.014	0.018	0.023	0.778	0.848	0.827	0.006	0.006	0.015
Substrate × Dose		0.077	0.123	0.222		0.003	0.086	0.855		0.064	0.083	0.210		< 0.001	< 0.001	< 0.001	0.756	0.949	0.880	< 0.001	< 0.001	0.002

4 ¹SEM, standard error of the mean.







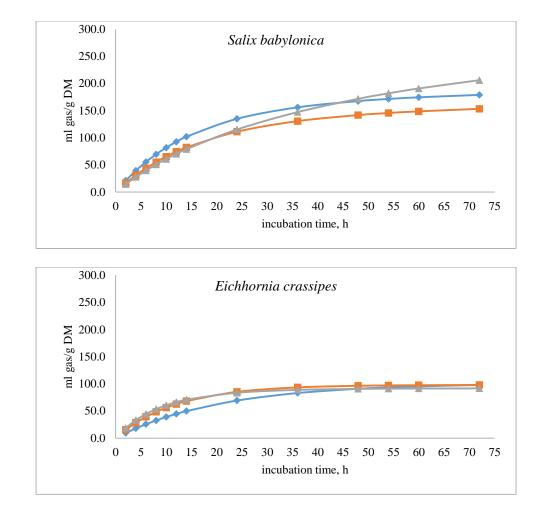
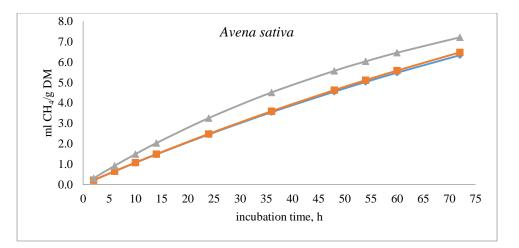
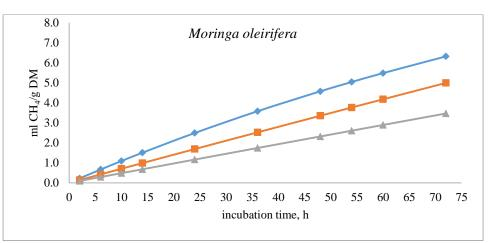
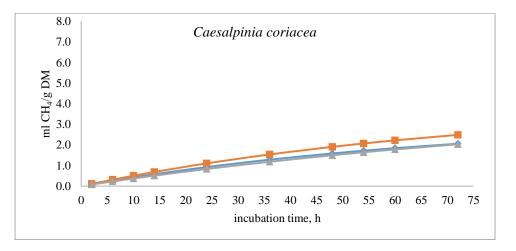


Fig. 1. *In vitro* cecal gas production (mL/g incubated DM) of plant species incubated in the inocula of horses in the presence of aguamiel at 0 (- \bullet -), 34 (- \blacksquare -), and 68 (- \blacktriangle -) µg/g DM of the substrate.







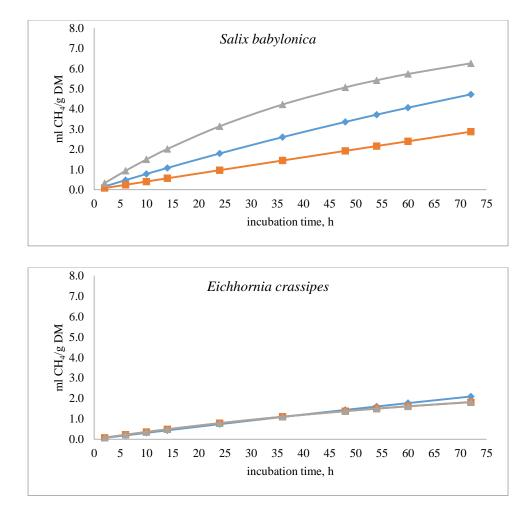
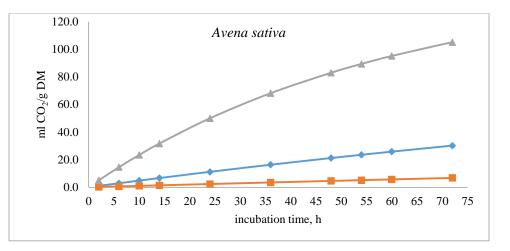
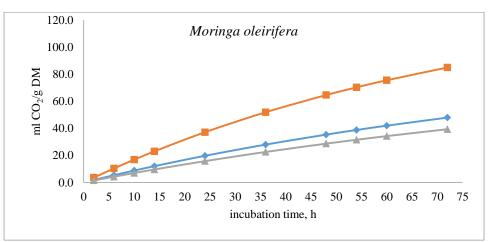
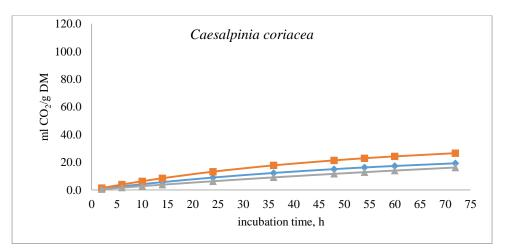


Fig. 2. *In vitro* cecal methane production (mL/g incubated DM) of plant species incubated in the inocula of horses in the presence of aguamiel at 0 (- \bullet -), 34 (- \blacksquare -), and 68 (- \blacktriangle -) μ g/g DM of the substrate.







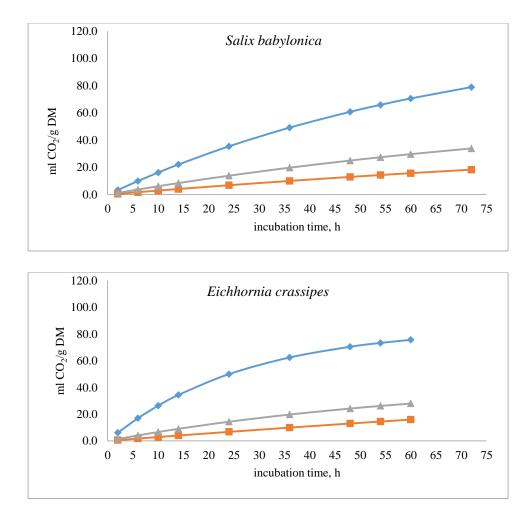


Fig. 3. *In vitro* cecal carbon dioxide production (mL/g incubated DM) of plant species incubated in the inocula of horses in the presence of aguamiel at 0 (- \diamond -), 34 (- \blacksquare -), and 68 (- \blacktriangle -) μ g/g DM of the substrate.